

This calendar shows Teaching Period 1 dates only. For other study periods see https://www.jcu.edu.au/students/important-dates

STUDY PERIOD 1

Sat Sun

12

19

26

11

18

25

Sat Sun

15

22

29

6

20

21

28

24 25 26 27

9

16

23

30

Sat Sun

21

28

10

24

FEBRUARY Sat Sun Mon Tues Wed Thu Fri 6 9 10 11 12 13 14 15 16 17 18 19 20 21 22 23 24 wk 1 wk 2 26 27 28 29

MARCH

| | Mon | Tues | Wed | Thu | Fri | Sat | Sun |
|------|-----|------|-----|-----|-----|-----|-----|
| wk 2 | | | | | 1 | 2 | 3 |
| wk 3 | 4 | 5 | 6 | 7 | 8 | 9 | 10 |
| wk 4 | 11 | 12 | 13 | 14 | 15 | 16 | 17 |
| wk 5 | 18 | 19 | 20 | 21 | 22 | 23 | 24 |
| wk 6 | 25 | 26 | 27 | 28 | 29 | 30 | 31 |

APRIL

International Orientation

Orientation

Census date

Payment due date

| | Mon | Tues | Wed | Thu | Fri | Sat | Sun |
|-------|-----|------|-----|-----|-----|-----|-----|
| | 1 | 2 | 3 | 4 | 5 | 6 | 7 |
| wk 7 | 8 | 9 | 10 | 11 | 12 | 13 | 14 |
| wk 8 | 15 | 16 | 17 | 18 | 19 | 20 | 21 |
| wk 9 | 22 | 23 | 24 | 25 | 26 | 27 | 28 |
| wk 10 | 29 | 30 | | | | | |

Teaching

Exam period

Public Holiday

TP2 2024 Timetable publication

29

MAY

wk 10

wk 116

wk 12 13

wk 1320

Mon Tues Wed Thu Fri

15

29

Mon Tues Wed Thu Fri

19 20

16

23

30

14

28

IUNE

17

18

IULY

23

30 31

24 25 26 27

Mon Tues Wed Thu Fri

| Results publication |
|--------------------------|
| Class Registration opens |

Class Registration closes

| Į | Withdrawal/enrolment deadline |
|---|-------------------------------|
| I | Lecture Recess/Study Vacation |
| Ì | Deferred/ Supplementary Exams |

Course application closing dates: Domestic students International students

IMPORTANT DATES SP1

WED 20

JANUARY

FRI 26

Early Start Class Registration Opens

Credit/Course Transfer/Return to Study
Application close

TUE 30 CSE/CASE/IERC Class Registration Opens
WED 31 CHS/CPHMVS Class Registration Opens

FEBRUARY

MON 12 - FRI 16 Orientation Week
WED 14 International Orientation
MON 19 Study Period 1 begins
SUN 25 Enrolments close

MARCH

| MON 11 | Payment Due Date |
|--------|------------------|
| THU 21 | Census Date |
| | 21 2 1 21 |

TUE 26 Class Registration Closes FRI 29 Public Holiday: Good Friday

APRIL

MON 1 Public Holiday: Easter Monday
MON 1 - FRI 5 Lecture Recess

FRI 12 Last Withdrawal without Academic Penalty

THUR 25 Public Holiday: ANZAC Day

MAY

MON 6 Public Holiday: Labour Day
MON 27 - FRI 31 Study Vacation

FRI 31 Last Date To Withdraw

JUNE

SAT 1 - FRI 14 Exam Period FRI 14 Study Period 1 ends

FRI 28 TP2 2024 Timetable Published

JULY

TUE 2 Results Published
MON 8 - FRI 19 Deferred & Supplementary Exams (subject to change)

CRICOS Provider Code 00117]



$Teaching\ Period\ 2$ This calendar shows Teaching Period 2 dates only. For other study periods see https://www.jcu.edu.au/students/important-dates

STUDY PERIOD 2

IULY

| | Mon | Tues | wea | ınu | Fri | Sat | Sun |
|------|-----|------|-----|-----|-----|-----|-----|
| | 1 | 2 | 3 | 4 | 5 | 6 | 7 |
| | 8 | 9 | 10 | 11 | 12 | 13 | 14 |
| | 15 | 16 | 17 | 18 | 19 | 20 | 21 |
| wk 1 | 22 | 23 | 24 | 25 | 26 | 27 | 28 |
| wk 2 | 29 | 30 | 31 | | | | |
| | | | | | | | |

AUGUST

| | Mon | Tues | Wed | Thu | Fri | Sat | Sun |
|------|-----|------|-----|-----|-----|-----|-----|
| wk 2 | | | | 1 | 2 | 3 | 4 |
| wk 3 | 5 | 6 | 7 | 8 | 9 | 10 | 11 |
| wk 4 | 12 | 13 | 14 | 15 | 16 | 17 | 18 |
| wk 5 | 19 | 20 | 21 | 22 | 23 | 24 | 25 |
| wk 6 | 26 | 27 | 28 | 29 | 30 | 31 | |
| | | | | | | | |

SEPTEMBER

| | Mon | Tues | Wed | Thu | Fri | Sat | Sun |
|-------|-----|------|-----|-----|-----|-----|-----|
| wk 6 | | | | | | | 1 |
| wk 7 | 2 | 3 | 4 | 5 | 6 | 7 | 8 |
| wk 8 | 9 | 10 | 11 | 12 | 13 | 14 | 15 |
| wk 9 | 16 | 17 | 18 | 19 | 20 | 21 | 22 |
| | 23 | 24 | 25 | 26 | 27 | 28 | 29 |
| wk 10 | 30 | | | | | | |

International Orientation

| Orientation | Teaching |
|------------------|----------------|
| Census date | Exam period |
| Payment due date | Public Holiday |

OCTOBER

| | 1.1011 | Tues | WCG | Hilu | 111 | Jai | Juli |
|-------|--------|------|-----|------|-----|-----|------|
| wk 10 | | 1 | 2 | 3 | 4 | 5 | 6 |
| wk 11 | | 8 | | | | 12 | |
| wk 12 | | | | | | | |
| wk 13 | 21 | 22 | 23 | 24 | 25 | 26 | 27 |
| | 28 | 29 | 30 | 31 | | | |
| | | | | | | | |

| Mon | Tues | Wed | Thu | Fri | Sat | Sun |
|-----|------|-----|-----|-----|-----|-----|
| | | | | 1 | 2 | 3 |
| 4 | 5 | 6 | 7 | 8 | 9 | 10 |
| 11 | 12 | 13 | 14 | 15 | 16 | 17 |
| 18 | 19 | 20 | 21 | 22 | 23 | 24 |
| 25 | 26 | 27 | 28 | 29 | 30 | |
| | | | | | | |

DECEMBER

| Mon | Tues | Wed | Thu | Fri | Sat | Sun |
|-----|------|-----|-----|-----|-----|-----|
| | | | | | | 1 |
| 2 | 3 | 4 | 5 | 6 | 7 | 8 |
| 9 | 10 | 11 | 12 | 13 | 14 | 15 |
| 16 | 17 | 18 | 19 | 20 | 21 | 22 |
| 23 | 24 | 25 | 26 | 27 | 28 | 29 |
| 30 | 31 | | | | | |

TP2 2024 Timetable publication

| Results publication | Withdrawal/enrolment deadline |
|--------------------------|---------------------------------|
| Class Registration open | s Lecture Recess/Study Vacation |
| Class Registration close | Deferred/ Supplementary Exams |

IMPORTANT DATES SP2

| TUE 23 | Early Start Class Registration Opens |
|--------|--------------------------------------|
| JUNE | |
| ED1 00 | TD2 2024 T' |

| FKI 28 | TPZ 2024 TIMETADIE PUDIISNED |
|--------|--|
| FRI 28 | Credit/Course Transfer/Return to Study |
| IIIIV | Applications close |

JULY

| TUE 9 MON 15 - FRI 19 | Class Registration Opens Orientation Week |
|--------------------------|--|
| WED 17 | International Orientation |
| MON 22 | Study Period 2 begins |
| SUN 28 | Enrolments close |

AUGUST

| MON 12 | Payment due date |
|--------|--------------------------|
| THU 22 | Census date |
| TUE 27 | Class registration close |

SEPTEMBER

| FRI 13 | Last date to withdraw without academic penalty |
|-----------------|--|
| MON 23 - FRI 27 | Lactura Racass |

OCTOBER

| MON 7 | Public Holiday: King's Birthday |
|--------------------|---------------------------------|
| MON 28 - FRI 1 NOV | Study Vacation |

NOVEMBER

| FRI 1 | Last withdrawal date in eStudent |
|----------------|----------------------------------|
| SAT 2 - FRI 15 | Exams |
| FRI 15 | Study Period 2 ends |

DECEMBER

| TUE 3 | Results Published (subject to change) |
|----------------|---------------------------------------|
| SAT 7 - SAT 14 | Deferred & Supplementary Exams |
| MON 16 | TP1 2025 Timetable Published |
| WED 25 | Public Holiday: Christmas Day |
| THU 26 | Public Holiday: Boxing Day |

IANUARY 2025

| MON 13 - FRI 17 | Deferred & Supplementary Exams (subject to change) |
|-----------------|--|
| | CRICOS Provider Code 001171 |

This calendar shows Study Period 3 dates only. For other study periods see https://www.jcu.edu.au/students/important-dates

STUDY PERIOD 3

| | 100000000000000000000000000000000000000 | | | | | | |
|------|---|------|-----|-----|-----|-----|-----|
| | Mon | Tues | Wed | Thu | Fri | Sat | Sun |
| wk 1 | 1 | 2 | 3 | 4 | 5 | 6 | 7 |
| wk 2 | 8 | 9 | 10 | 11 | 12 | 13 | 14 |
| wk 3 | 15 | 16 | 17 | 18 | 19 | 20 | 21 |
| wk 4 | 22 | 23 | 24 | 25 | 26 | 27 | 28 |
| wk 5 | 29 | 30 | 31 | | | | |

| | Mon | Tues | Wed | Thu | Fri | Sat | Sun |
|------|-----|------|-----|-----|-----|-----|-----|
| wk 5 | | | | 1 | 2 | 3 | 4 |
| wk 6 | 5 | 6 | 7 | 8 | 9 | 10 | 11 |
| | 12 | 13 | 14 | 15 | 16 | 17 | 18 |
| | 19 | 20 | 21 | 22 | 23 | 24 | 25 |
| | 26 | 27 | 28 | 29 | | | |

| Mon | Tues | Wed | Thu | Fri | Sat | Sun |
|-----|------|-----|-----|-----|-----|-----|
| | | | | 1 | 2 | 3 |
| 4 | 5 | 6 | 7 | 8 | 9 | 10 |
| 11 | 12 | 13 | 14 | 15 | 16 | 17 |
| 18 | 19 | 20 | 21 | 22 | 23 | 24 |
| 25 | 26 | 27 | 28 | 29 | 30 | 31 |

IMPORTANT DATES SP3

DECEMBER 2023

FRI 20

Class registration opens

JANUARY

MON 1 Public Holiday: New Years Day
MON 1 Study Period 3 begins

MON 1 Study Period 3 begins
SUN 7 Enrolments close

MON 22 Payment due date

FRI 26 Public Holiday: Australia Day

FEBRUARY

THU 1 Census date

TUE 6 Class registration closes

FRI 9 Last date to withdraw in eStudent

and without academic penalty

MON 12 - FRI 16 Exams

FRI 16 Study Period 3 ends

MARCH

TUE 5 Results Published

KEY



Payment due date

Class Registration opens

Exam period
Public Holiday

Class registration closes

Withdrawal/enrolment deadline

Results publication

$Teaching\ Period\ 1$ This calendar shows Study Period 4 dates only. For other study periods see https://www.jcu.edu.au/students/important-dates

STUDY PERIOD 4

| | Mon | Tues | Wed | Thu | Fri | Sat | Sun |
|------|-----|------|-----|-----|-----|-----|-----|
| | | | | 1 | 2 | 3 | 4 |
| | 5 | 6 | 7 | 8 | 9 | 10 | 11 |
| | 12 | 13 | 14 | 15 | 16 | 17 | 18 |
| wk 1 | 19 | 20 | 21 | 22 | 23 | 24 | 25 |
| wk 2 | 26 | 27 | 28 | 29 | | | |

| | MA | AK | <u>CH</u> | | | | |
|------|-----|------|-----------|-----|-----|-----|-----|
| | Mon | Tues | Wed | Thu | Fri | Sat | Sun |
| wk 2 | | | | | 1 | 2 | 3 |
| wk 3 | 4 | 5 | 6 | 7 | 8 | 9 | 10 |
| wk 4 | 11 | 12 | 13 | 14 | 15 | 16 | 17 |
| wk 5 | 18 | 19 | 20 | 21 | 22 | 23 | 24 |
| wk 6 | 25 | 26 | 27 | 28 | 29 | 30 | 31 |

Results publication

| | Mon | Tues | Wed | Thu | Fri | Sat | Sun |
|------|-----|------|-----|-----|-----|-----|-----|
| wk 7 | 1 | 2 | 3 | 4 | 5 | 6 | 7 |
| wk 8 | 8 | 9 | 10 | 11 | 12 | 13 | 14 |
| wk 9 | 15 | 16 | 17 | 18 | 19 | 20 | 21 |
| | 22 | 23 | 24 | 25 | 26 | 27 | 28 |
| | 29 | 30 | | | | | |

| | M | AY | | | | | |
|------|-----|------|-----|-----|-----|-----|-----|
| | Mon | Tues | Wed | Thu | Fri | Sat | Sun |
| wk 1 | | | 1 | 2 | 3 | 4 | 5 |
| wk 2 | 6 | 7 | 8 | 9 | 10 | 11 | 12 |
| wk 3 | 13 | 14 | 15 | 16 | 17 | 18 | 19 |
| wk 4 | 20 | 21 | 22 | 23 | 24 | 25 | 26 |
| wk 5 | 27 | 28 | 29 | 30 | 31 | | |
| | | | | | | | |

IMPORTANT DATES SP4

Payment due date Public Holiday

| JANUARY | | MARC | CH | APRIL | | MAY | |
|-----------------|--------------------------|--------|--------------------------------|-----------------|----------------------------------|--------|-------------------------------|
| TUE 23 | Class registration opens | MON 11 | Payment due date | MON 1 | Public Holiday: Easter Monday | MON 6 | Public Holiday: Labour Day |
| | • | THU 21 | Census date | FRI 12 | Last withdrawal | TUE 14 | Results Published |
| | | FRI 22 | Last date to withdraw without | | date in eStudent | | |
| FEBRUARY | | | academic penalty | MON 22 - FRI 26 | Exams | | |
| MON 19 | Study Period 4 begins | TUE 26 | Class registration closes | THU 25 | Public Holiday: ANZAC Day | | |
| SUN 25 | Enrolments close | FRI 29 | Public Holiday: Good Friday | FRI 26 | Study Period 4 ends | | |
| KEY | | | • | | | | |
| Teaching | Class Registr | | Class registration closes | | | | |
| Census date | Exam period | | Withdrawal/enrolment deadline | | | | |

STUDY PERIOD 5



| | Mon | Tues | Wed | Thu | Fri | Sat | Sun |
|------|-----|------|-----|-----|-----|-----|-----|
| wk 3 | | | 1 | 2 | 3 | 4 | 5 |
| wk 4 | 6 | 7 | 8 | 9 | 10 | 11 | 12 |
| wk 5 | 13 | 14 | 15 | 16 | 17 | 18 | 19 |
| wk 6 | 20 | 21 | 22 | 23 | 24 | 25 | 26 |
| wk 7 | 27 | 28 | 29 | 30 | 31 | | |

| | Mon | Tues | Wed | Thu | Fri | Sat | Sun |
|------|-----|------|-----|-----|-----|-----|-----|
| wk 7 | | | | | | 1 | 2 |
| wk 8 | 3 | 4 | 5 | 6 | 7 | 8 | 9 |
| | 10 | 11 | 12 | 13 | 14 | 15 | 16 |
| | 17 | 18 | 19 | 20 | 21 | 22 | 23 |
| | 24 | 25 | 26 | 27 | 28 | 29 | 30 |

| Mon | Tues | Wed | Thu | Fri | Sat | Sun |
|-----|------|-----|-----|-----|-----|-----|
| 1 | 2 | 3 | 4 | 5 | 6 | 7 |
| 8 | 9 | 10 | 11 | 12 | 13 | 14 |
| 15 | 16 | 17 | 18 | 19 | 20 | 21 |
| 22 | 23 | 24 | 25 | 26 | 27 | 28 |
| 29 | 30 | 31 | | | | |

IMPORTANT DATES SP5

| M | A | D | - | ш |
|----|---|---|---|---|
| IV | A | N | | |

TUE 19

Class registration opens

| A | P | R | L |
|---|---|---|---|
| | | | |

MON 1 Public Holiday: Easter Monday **MON 15** Study Period 5 begins Enrolments close **SUN 21** MON 22 Payment due date Public Holiday: **THU 25** ANZAC Day

MAY

THU 2 Census date MON 6 Public Holiday: Labour Day TUE 7 Class registration closes **FRI 10** Last date to withdraw without academic penalty Last withdrawal **FRI 31**

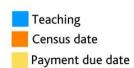
date in eStudent


IUNE


MON 10 - FRI 14 Exams FRI 14 Study Period 5 ends

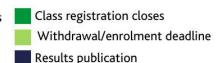
JULY

Results Published TUE 2









$Teaching\ Period\ 1$ This calendar shows Study Period 6 dates only. For other study periods see https://www.jcu.edu.au/students/important-dates

STUDY PERIOD 6

| | Mon | Tues | Wed | Thu | Fri | Sat | Sun |
|------|-----|------|-----|-----|-----|-----|-----|
| | | | 1 | 2 | 3 | 4 | 5 |
| | 6 | 7 | 8 | 9 | 10 | 11 | 12 |
| | 13 | 14 | 15 | 16 | 17 | 18 | 19 |
| | 20 | 21 | 22 | 23 | 24 | 25 | 26 |
| wk 1 | 27 | 28 | 29 | 30 | 31 | | |

| | Mon | Tues | Wed | Thu | Fri | Sat | Sun |
|------|-----|------|-----|-----|-----|-----|-----|
| wk 1 | | | | | | 1 | 2 |
| wk 2 | 3 | 4 | 5 | 6 | 7 | 8 | 9 |
| wk 3 | 10 | 11 | 12 | 13 | 14 | 15 | 16 |
| wk 4 | 17 | 18 | 19 | 20 | 21 | 22 | 23 |
| wk 5 | 24 | 25 | 26 | 27 | 28 | 29 | 30 |

| | JU | LY | | | | | |
|------|-----|------|-----|-----|-----|-----|-----|
| | Mon | Tues | Wed | Thu | Fri | Sat | Sun |
| wk 6 | 1 | 2 | 3 | 4 | 5 | 6 | 7 |
| wk 7 | 8 | 9 | 10 | 11 | 12 | 13 | 14 |
| | 15 | 16 | 17 | 18 | 19 | 20 | 21 |
| | 22 | 23 | 24 | 25 | 26 | 27 | 28 |
| | 29 | 30 | 31 | | | | |

| | Mon | Tues | Wed | Thu | Fri | Sat | Sun |
|------|-----|------|-----|-----|-----|-----|-----|
| wk 1 | | | | 1 | 2 | 3 | 4 |
| wk 2 | 5 | 6 | 7 | 8 | 9 | 10 | 11 |
| wk 3 | 12 | 13 | 14 | 15 | 16 | 17 | 18 |
| wk 4 | 19 | 20 | 21 | 22 | 23 | 24 | 25 |
| wk 5 | 26 | 27 | 28 | 29 | 30 | 31 | |

IMPORTANT DATES SP6

APRIL

TUE 30

Class registration opens

MAY

MON 6

MON 27

Public Holiday: Labour Day Study Period 6 begins

JUNE

SUN 2 Enrolments close MON 3 Payment due date Census date **THU 13**

TUE 18 Class registration closes **FRI 21** Last date to

withdraw without academic penalty

JULY

Last withdrawal FRI 5 date in eStudent

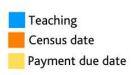
MON 15 - FRI 19 Exams

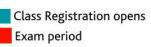
Study Period 6 FRI 19 ends

AUGUST

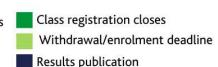
TUE 6 Results Published

KEY





Public Holiday



$Teaching\ Period\ 2$ This calendar shows Study Period 7 dates only. For other study periods see https://www.jcu.edu.au/students/important-dates

STUDY PERIOD 7

| | Mon Tues Wed Thu | | | | Fri | Sat | Sun |
|------|------------------|----|----|----|-----|-----|-----|
| | | | | T | | 1 | 2 |
| | 3 | 4 | 5 | 6 | 7 | 8 | 9 |
| | 10 | 11 | 12 | 13 | 14 | 15 | 16 |
| wk 1 | 17 | 18 | 19 | 20 | 21 | 22 | 23 |
| wk 2 | 24 | 25 | 26 | 27 | 28 | 29 | 30 |

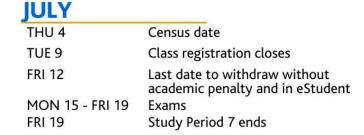
| | Mon | Tues | Wed | Thu | Fri | Sat | Sun |
|------|-----|------|-----|-----|-----|-----|-----|
| wk 3 | 1 | 2 | 3 | 4 | 5 | 6 | 7 |
| wk 4 | 8 | 9 | 10 | 11 | 12 | 13 | 14 |
| | 15 | 16 | 17 | 18 | 19 | 20 | 21 |
| | 22 | 23 | 24 | 25 | 26 | 27 | 28 |
| | 29 | 30 | 31 | | | | |

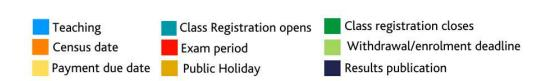
| Mon | Tues | Wed | Thu | Fri | Sat | Sun |
|-----|------|-----|-----|-----|-----|-----|
| | | | 1 | 2 | 3 | 4 |
| 5 | 6 | 7 | 8 | 9 | 10 | 11 |
| 12 | 13 | 14 | 15 | 16 | 17 | 18 |
| 19 | 20 | 21 | 22 | 23 | 24 | 25 |
| 26 | 27 | 28 | 29 | 30 | 31 | |

IMPORTANT DATES SP7

| MAY | |
|--------|--------------------|
| TUE 21 | Class registration |
| | opens |

| JUNE | |
|---------------|-----------------------|
| MON 17 | Study Period 7 begins |
| SUN 23 | Enrolments close |
| MON 24 | Payment due date |







STUDY PERIOD 8



| on Tues | s Wed | Thu 1 | Fri 2 | Sat | Sun |
|---------|-------|----------|------------|---------------|------------------|
| 6 | | 1 | 2 | 3 | 1 |
| 6 | - | | | 1 | 100 |
| O | 7 | 8 | 9 | 10 | 11 |
| 2 13 | 14 | 15 | 16 | 17 | 18 |
| 9 20 | 21 | 22 | 23 | 24 | 25 |
| 5 27 | 28 | 29 | 30 | 31 | |
| | 9 20 | 9 20 21 | 9 20 21 22 | 9 20 21 22 23 | 9 20 21 22 23 24 |

| | | | | BE | | | Name of the last |
|------|-----|------|-----|-----|-----|-----|------------------|
| | Mon | Tues | Wed | Thu | Fri | Sat | Sun |
| wk 6 | | | | | | | 1 |
| wk 7 | 2 | 3 | 4 | 5 | 6 | 7 | 8 |
| wk 8 | 9 | 10 | 11 | 12 | 13 | 14 | 15 |
| wk 9 | 16 | 17 | 18 | 19 | 20 | | 22 |
| | 23 | 24 | 25 | 26 | 27 | 28 | 29 |
| | 30 | | | | | | |

| Mon | Tues | Wed | Thu | Fri | Sat | Sur |
|-----|------|-----|-----|-----|-----|-----|
| | 1 | 2 | 3 | 4 | 5 | 6 |
| 7 | 8 | 9 | 10 | 11 | 12 | 13 |
| 14 | 15 | 16 | 17 | 18 | 19 | 20 |
| 21 | 22 | 23 | 24 | 25 | 26 | 27 |
| 28 | 29 | 30 | 31 | | | |

IMPORTANT DATES SP8

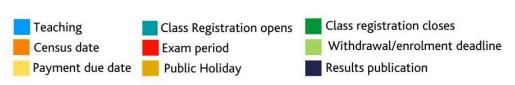
| JULY | 0 |
|---------------|--------------------------|
| TUE 9 | Class registration opens |
| MON 22 | Study Period 8 begins |
| SUN 28 | Enrolments close |
| MON 29 | Payment due date |
| | |

| 19 |
|--|
| Census date |
| Class registration closes |
| Last date to withdraw without academic penalty |
| |

| Last withdrawal date in eStudent |
|----------------------------------|
| Exams |
| Study Period 8 ends |
| |



KEY



ALICHIST

2024

This calendar shows Study Period 9 dates only. For other study periods see https://www.jcu.edu.au/students/important-dates

STUDY PERIOD 9

SEPTEMBER

| | Mon | Tues | Wed | Thu | Fri | Sat | Sun |
|------|-----|------|-----|-----|-----|-----|-----|
| | | | | | | | 1 |
| | 2 | 3 | 4 | 5 | 6 | 7 | 8 |
| | 9 | 10 | 11 | 12 | 13 | 14 | 15 |
| wk 1 | 16 | 17 | 18 | 19 | 20 | 21 | 22 |
| wk 2 | 23 | 24 | 25 | 26 | 27 | 28 | 29 |
| wk 3 | 30 | | | | | | |

OCTOBER

| | Mon | Tues | Wed | Thu | Fri | Sat | Sun |
|------|-----|------|-----|-----|-----|-----|-----|
| wk 3 | | 1 | 2 | 3 | 4 | 5 | 6 |
| wk 4 | 7 | 8 | 9 | 10 | 11 | 12 | 13 |
| wk 5 | 14 | 15 | 16 | 17 | 18 | 19 | 20 |
| wk 6 | 21 | 22 | 23 | 24 | 25 | 26 | 27 |
| wk 7 | 28 | 29 | 30 | 31 | | | |

NOVEMBER

| | Mon | Tues | Wed | Thu | Fri | Sat | Sun |
|------|-----|------|-----|-----|-----|-----|-----|
| wk 7 | | | | | 1 | 2 | 3 |
| wk 8 | 4 | 5 | 6 | 7 | 8 | 9 | 10 |
| | 11 | 12 | 13 | 14 | 15 | 16 | 17 |
| | 18 | 19 | 20 | 21 | 22 | 23 | 24 |
| | 25 | 26 | 27 | 28 | 29 | 30 | |

DECEMBER

| | Mon | Tues | Wed | Thu | Fri | Sat | Sun |
|------|-----|------|-----|-----|-----|-----|-----|
| wk 1 | | | | | | | 1 |
| wk 2 | 2 | 3 | 4 | 5 | 6 | 7 | 8 |
| wk 3 | 9 | 10 | 11 | 12 | 13 | 14 | 15 |
| wk 4 | 16 | 17 | 18 | 19 | 20 | 21 | 22 |
| wk 5 | 23 | 24 | 25 | 26 | 27 | 28 | 29 |
| | 30 | 31 | | | | | |

IMPORTANT DATES SP9

AUGUST

TUE 20

Class registration opens

SEPTEMBER

MON 16 Study Period 9 begins
SUN 22 Enrolments close
MON 23 Payment due date

OCTOBER

THU 3 Census date

MON 7 Public Holiday:
King's Birthday

TUE 8 Class registration
closes

FRI 11 Last date to

Last date to withdraw without academic penalty

NOVEMBER

FRI 1 Last withdrawal date in eStudent
MON 11 - FRI 15 Exams
FRI 15 Study Period 9 ends

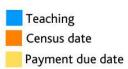
DECEMBER


TUE 3 Results Published

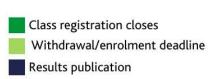
WED 25 Public Holiday: Christmas

Day

THU 26 Public Holiday: Boxing







This calendar shows Study Period 10 dates only. For other study periods see https://www.jcu.edu.au/students/important-dates

STUDY PERIOD 10

NOVEMBER Mon Tues Wed Thu Fri Sat Sun 2 3 5 6 8 9 10 12 13 14 15 16 17 wk 1 18 19 20 26 27 28 29 wk 2 30

| | DE | CE | ME | BER | | | |
|------|-----|------|-----|-----|-----|-----|-----|
| | Mon | Tues | Wed | Thu | Fri | Sat | Sun |
| wk 2 | 0 | | | | | | 1 |
| wk 3 | 2 | 3 | 4 | 5 | 6 | 7 | 8 |
| wk 4 | 9 | 10 | 11 | 12 | 13 | 14 | 15 |
| wk 5 | 16 | 17 | 18 | 19 | 20 | 21 | 22 |
| wk 6 | 23 | 24 | 25 | 26 | 27 | 28 | 29 |
| wk 7 | 30 | 31 | | | | | |

| | Mon | Tues | Wed | Thu | Fri | Sat | Sun |
|------|-----|------|-----|-----|-----|-----|-----|
| wk 7 | | | 1 | 2 | 3 | 4 | 5 |
| | 6 | 7 | 8 | 9 | 10 | 11 | 12 |
| | 13 | 14 | 15 | 16 | 17 | 18 | 19 |
| | 20 | 21 | 22 | 23 | 24 | 25 | 26 |
| | 27 | 28 | 29 | 30 | 31 | | |

IMPORTANT DATES SP10

OCTOBER

Class registration opens **TUE 22**

NOVEMBER

MON 18 Study Period 10 begins Enrolments close **SUN 24 MON 25** Payment due date

DECEMBER

Census date THU 5 **TUE 10** Class registration closes **FRI 13** Last date to withdraw without academic penalty Public Holiday: Christmas Day **WED 25** Public Holiday: Boxing Day **THU 26 FRI 27** Last withdrawal date in eStudent

IANUARY 2025

WED 1 MON 6 - FRI 10 **FRI 10 MON 27 TUE 28**

Public Holiday: New Year's Day Exams Study Period 10 ends Public Holiday: Australia Day Results Published

KEY

Teaching Census date

Payment due date

Class Registration opens Exam period

Public Holiday

Class registration closes Withdrawal/enrolment deadline

Results publication

$Teaching\ Period\ 2$ This calendar shows Study Period 11 dates only. For other study periods see https://www.jcu.edu.au/students/important-dates

2024

STUDY PERIOD 11

NOVEMBER

| | Mon | Tues | Wed | Thu | Fri | Sat | Sun |
|------|-----|------|-----|-----|-----|-----|-----|
| | | | | | 1 | 2 | 3 |
| | 4 | 5 | 6 | 7 | 8 | 9 | 10 |
| | 11 | 12 | 13 | 14 | 15 | 16 | 17 |
| wk 1 | 18 | 19 | 20 | 21 | 22 | 23 | 24 |
| wk 2 | 25 | 26 | 27 | 28 | 29 | 30 | |
| | | | | | | | |

DECEMBER

| | Mon | Tues | Wed | Thu | Fri | Sat | Sun |
|------|-----|------|-----|-----|-----|-----|-----|
| wk 2 | | | | 2 | | | 1 |
| wk 3 | 2 | 3 | 4 | 5 | 6 | 7 | 8 |
| wk 4 | 9 | 10 | 11 | 12 | 13 | 14 | 15 |
| wk 5 | 16 | 17 | 18 | 19 | 20 | 21 | 22 |
| wk 6 | 23 | 24 | 25 | 26 | 27 | 28 | 29 |
| wk 7 | 30 | 31 | | | | | |

JANUARY 2025

| | Mon | Tues | Wed | Thu | Fri | Sat | Sun |
|-------|-----|------|-----|-----|-----|-----|-----|
| wk 7 | | | 1 | 2 | 3 | 4 | 5 |
| wk 8 | 6 | 7 | 8 | 9 | 10 | 11 | 12 |
| wk 9 | 13 | 14 | 15 | 16 | 17 | 18 | 19 |
| wk 10 | 20 | 21 | 22 | 23 | 24 | 25 | 26 |
| wk 11 | 27 | 28 | 29 | 30 | 31 | | |

FEBRUARY 2025

| | Mon | Tues | Wed | Thu | Fri | Sat | Sun |
|------|-----|------|-----|-----|-----|-----|-----|
| wk 1 | | | | | | 1 | 2 |
| wk 2 | 3 | 4 | 5 | 6 | 7 | 8 | 9 |
| wk 3 | 10 | 11 | 12 | 13 | 14 | 15 | 16 |
| wk 4 | 17 | 18 | 19 | 20 | 21 | 22 | 23 |
| wk 5 | 24 | 25 | 26 | 27 | 28 | | |

IMPORTANT DATES SP11

OCTOBER

TUE 22

Class registration opens

NOVEMBER

| MON 18 | Study Period 11 begins |
|--------|---------------------------|
| SUN 24 | Enrolments close |
| MON 25 | Payment due date |

DECEMBER


| THU 5 | Census date |
|--------|--|
| TUE 10 | Class registration closes |
| WED 25 | Public Holiday: Christmas Day |
| THU 26 | Public Holiday: Boxing Day |
| FRI 27 | Last date to withdraw without academic penalty |
| | |

IANUARY 2025

| Public Holiday: New Year's Day |
|-----------------------------------|
| Last withdrawal date in eStudent |
| Public Holiday: Australia Day |
| |

FEBRUARY 2025

| MON 3 - FRI 7 | Exams |
|---------------|----------------------|
| FRI 7 | Study Period 11 ends |
| TUE 25 | Results Published |



```
Class registration closes
Withdrawal/enrolment deadline
Results publication
```